

National Marine Manufacturers Association

# **ECONOMIC SIGNIFICANCE** OF RECREATIONAL BOATING IN **FLORIDA**

nmma.org

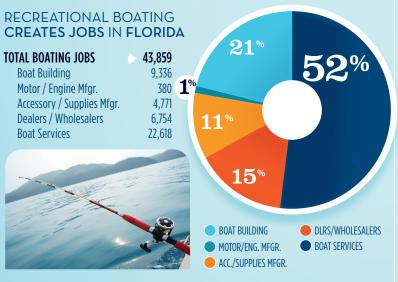


## OF RECREATIONAL BOATING: \$10.35 BILLION

Number of Recreational Boats*	865,287
Recreational Boating Industry Businesses	5,539
Total Jobs	82,752
Annual Recreational Boating-Related Spending	<b>\$4.3</b> BILLION

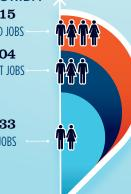
#### RECREATIONAL BOATS IN FLORIDA **TOTAL BOATS\*** 865,287 **REGISTERED BOATS** 865,287 777,747 Power boats 97.375 **PWCs** Sailboats 23.404 **PWCs POWER BOATS SAILBOATS** OTHER BOATS Other Boats 21.766 84% 3% 2% 11% **HOUSEHOLDS PER BOAT** 8.6

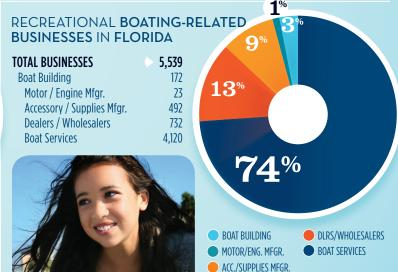
\* Total boats are registered boats as reported by states to the USCG.



## ESTIMATED JOBS IMPACT OF RECREATIONAL BOATING-RELATED SPENDING IN FLORIDA

EST. TOTAL JOBS	82,752	<b>27,015</b> INDUCED JOB
EST. TOTAL LABOR INCOME	MILLIONS \$3,434.1	15,104
Est. Direct Income	\$1,412.4	INDIRECT JOB
Est. Indirect Income	\$839.2	
Est. Induced Income	\$1,182.5	40,633
		DIRECT JOBS





### **RECREATIONAL BOATING INDUSTRY SALES IN FLORIDA**

Boat Building Motor / Engine Mfgr. Accessory / Supplies Mfgr. TOTAL MFGR. SALES	MILLIONS \$1,954.7 \$160.5 \$897.9 <b>\$3,013.1</b>
Dealers / Wholesalers Boat Services TOTAL RETAIL & SERVICES SA	\$3,381.7 \$6,508.0 <b>ALES \$9,889.7</b>
	RS/WHOLESALERS DAT SERVICES



Source: NMMA's Center of Knowledge; Recreational Marine Research Center at Michigan State University